

OLF 2RH LED with Motion Occupancy

Security Floodlight

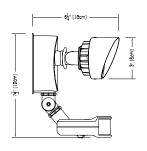
Specifications

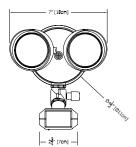
Width: 7.00" (17.8 cm)

Height: 7.5" (19.1 cm)

Depth: 6.25" (15.9 cm)

Weight: 1.5 lbs. (0.68 kg)





Catalog Number Notes Type

Introduction

The OLF 2RH LED security floodlight featuring motion occupancy technology, combines powerful LED security lighting with motion response light-on-detection. Features include 180 degree range/70ft forward detection, built-in photocell to prevent daylight operation, sensor sensitivity adjustment and a test/time switch to adjust duration lights stay illuminated.

Delivering 2,160 lumens, at only 25 input watts, OLF 2RH replaces up to (2) 90W PAR incandescent lamps offering 86% energy savings. Motion Occupancy (MO) combined with enhanced design features and breadth of options make the OLF family the best choice for residential and commercial applications that require reliable security lighting.

Ordering Information

OLF Number of heads Control Series Color Temperature¹ Voltage 2RH 0LF 2 heads, round 40K 4000K 120 120 volts MΩ PIR motion detection ΒZ Bronze with photocell WH White

Complete list of configurations available:

OLF 2RH 40K 120 MO BZ

OLF 2RH 40K 120 MO WH

NOTES

 Correlated color temperature (CCT) shown is nominal per ANSI C78, 377-2008.

EXAMPLE: OLF 2RH 40K 120 MO BZ

 LED lifespan based on IESNA LM-80-08 results and calculated per IESNA TM-21-11 methodology.

FEATURES & SPECIFICATIONS

INTENDED USE

25 watt LED wall or ceiling mount security floodlight delivers 2,160 lumens for an energy-ecient replacement of (2) 90W incandescent security lights. The OLF LED provides years of maintenance-free general illumination for outdoor applications. OLF 2RH with option MO turns LED's on when occupants in the space are detected. Ideal for entrances, walkways, cooridors, yards, driveways and patios.

CONSTRUCTION

Rugged cast-aluminum, corrosion-resistant housing with dark bronze or white polyester powder paint for lasting durability. Motion sensor features corrosion resistant thermo-plastic housing. LED lamp heads are thermally isolated from the driver that is located in the rear housing, promoting a long service life. Lenses are sealed to keep out moisture, dirt and bugs. LEDs maintain 70% of light output at 50,000 hours of service life?

ELECTRICAL

Consumes 25 input watts utilizing 120V 60Hz driver. The OMS1000 motion detection head controls turning LED's on/off when occupancy is detected within the space. Detection range is 180 degrees at 70ft forward detection. A built-in photocell is included to prevent daylight

operation. See digram and installation instructions for more information. Rated for outdoor installations, -40 $^{\circ}\text{C}$ minimum ambient.

INSTALLATION

Mounts to a recessed junction box on wall or ceiling. Crossbar and hardware provided. Wet location listed for mounting 4 feet above ground. Tool-less adjustable heads allow for precise aiming. Neighbor-friendly visors are adjustable or removable.

LISTINGS

 $\label{eq:UL} \mbox{UL/cUL listed Listed to U.S. and Canadian safety standards for wet locations. Tested in accordance with IESNA LM-79 and LM-80 standards.$

WARRANTY

 $Five-year\ limited\ warranty.\ Complete\ warranty\ terms\ located\ at: \\ www.acuitybrands.com/CustomerResources/Terms_and_conditions.aspx$

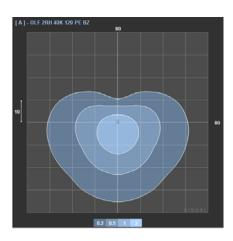
Note: Actual performance may differ as a result of end-user environment and application. All values are design or typical values, measured under laboratory conditions at 25 °C. Specifications subject to change without notice.




Photometric Diagrams

Full photometric data report available within 2 weeks from request. Contact Acuity tech support.





Lighting Facts Labels



OLF with motion occupancy features OMS1000 sensor head (Please refer to installation instructions for more information).



