

3779 Champion Blvd., Winston-Salem, NC 27105 1-888-845-9800 Fax# 1-336-245-6453 http://www.Beverage-Air.com

Commercial Refrigeration Equipment General Specification

3 Year Parts/Labor Warranty Additional 2 Year Compressor Warranty

SPE72 ELITE SERIES — CUTTING TOP

Larger 17" wide cutting board prep table. Features enhanced refrigeration system. Improved airflow and less temperature gradient inside the cabinet. Better airflow management and uniform temperature distribution throughout the cabinet. Pans are cooled from the bottom, eliminating the necessity of air blanket. Airflow assures that product in open containers is kept below 41°F and above freezing. This translates into increased product shelf life, higher quality food, better food appearance, fresher product and a reduction of bacteria build-up to combat food-borne illnesses.

CABINET CONSTRUCTION

Exterior construction includes heavy-duty stainless steel finish on front, sides, top, door(s) and grille. Removable hoods and insulated lid assemblies are made of matching stainless steel. Cabinet back and bottom are constructed of galvanized steel. Interior liner is made of aluminum for superior resistance to corrosion.

Doors are mounted to face of cabinet on cartridge style hinges permitting them to self close under their own weight. Hinges also allow doors to stay open 120° and permit easy door removal for service and cleaning if required. A plug in type vinyl magnetic gasket is attached to each door for positive seal. Door handle is made from extruded aluminum with a black anodized finish. It is contoured to permit easy opening of doors with fingers from both top and bottom of handle.

Cabinet insulation is CFC free foamed-in-place polyurethane of two -inch minimum thickness. Six-inch casters, 2 with brakes, are standard. Legs are available as an option.

Cutting board supplied with cabinet is 17" wide constructed of highdensity white polyethylene plastic. It is readily removable for cleaning. Two epoxy-coated steel wire shelves are supplied as standard. Pans furnished are 4" deep and made of polycarbonate plastic.

REFRIGERATION

More robust refrigeration system provides added capacity and efficiency. Systems are designed using CFC free R134a refrigerant. Forced air from evaporator is moved under pans, which are recessed 2" from top of cabinet. Forced air over the condenser is drawn from back and bottom of cabinet. Automatic condensate evaporator is provided to eliminate the need of floor drains.











Item No. ______Quantity

FOOD PREPARATION SERIES PREP TABLES SPE72 ELITE SERIES CUTTING TOP MODELS: SPE72-08C SPE72-10C SPE72-12C SPE72-18C



ELECTRICAL CONNECTION

Units pre-wired at factory and include 8' long



115/60/1 NEMA-5-15F include 8' long cord and plug

Available From:

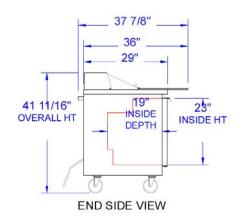
| Model Specified | Store# |
|-----------------|----------|
| Location | Quantity |

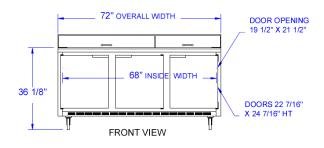


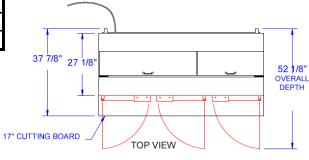
PLAN VIEWS

Food Preparation Table — Cutting Top Models: SPE72-08C, SPE72-10C, SPE72-12C, SPE72-18C

| MODEL | SPE72-08C | SPE72-10C | SPE72-12C | SPE72-18C |
|------------------------------------------------------------------|-------------------|-------------------|-------------------|-------------------|
| EXTERNAL DIMENSIONAL DATA | | | | |
| Length Overall (inches) Length Overall (mm) | 72" 1829 | 72" 1829 | 72" 1829 | 72" 1829 |
| Depth Overall (inches) Depth Overall (mm) | 36" 914 | 36" 914 | 36" 914 | 36" 914 |
| Height Overall— (inches) Height Overall— (mm) | 41 11/16" 1059 | 41 11/16" 1059 | 41 11/16" 1059 | 41 11/16" 1059 |
| Number of doors | 3 | 3 | 3 | 3 |
| Depth with Door Open 90 ° | 50 7/8" | 50 7/8" | 50 7/8" | 50 7/8" |
| Clear Door Opening (inches) | 19 1/2" x 21 1/2" |
| INTERNAL DIMENSIONAL DATA | | | | |
| NET Capacity (cubic ft.) NET Capacity (Liters) | 21.5 609 | 21.5 609 | 21.5 609 | 21.5 609 |
| Internal Length Overall (inches) Internal Length Overall (mm) | 68" 1727 | 68" 1727 | 68" 1727 | 68" 1727 |
| Internal Depth Overall (inches) Internal Depth Overall (mm) | 19 1/4" 489 | 19 1/4" 489 | 19 1/4" 489 | 19 1/4" 489 |
| Internal Height Overall—(inches) Internal Height Overall—(mm) | 17 1/2" 445 | 17 1/2" 445 | 17 1/2" 445 | 17 1/2" 445 |
| Number of shelves | 6 | 6 | 6 | 6 |
| ELECTRICAL DATA | | | | |
| Full Load Amperes 115/60/1 | 9.6 | 9.6 | 9.6 | 9.6 |
| ENERGY CONSUMPTION (KWH) | 4.4 | 4.4 | 4.4 | 4.4 |
| REFRIGERATION DATA | | | | |
| Horsepower | 1/3 | 1/3 | 1/3 | 1/3 |
| WEIGHT DATA | | | | |
| Gross Weight (Crated lbs) | 431 | 430 | 406 | 355 |
| Gross Weight (Crated kg) | 196 | 195 | 184 | 161 |







(ĴL)



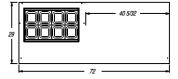




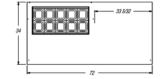




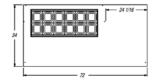
SPE72-08C TOP VIEW



SPE72-10C TOP VIEW



SPE72-12C TOP VIEW



SPE72-18C TOP VIEW

