

4184 E. Conant St. Long Beach, CA 90808 Tel. 310-900-1000 Fax. 310-900-1077 www.turboairinc.com

Project :	
Model # :	
Item #:	Qty:
Available W/H :	
Approval :	

YEAR PARTS & LABOR

Solid Door Freezer

Reach-In Bottom Mount Super Deluxe Series

Model: TSF-72SD

___ FEATURES & BENEFITS =__

■ Digital temperature control system

Provides precise and constant temperature. This level of precision allows food products to remain fresh over an extended period of time.

■ High-tech monitor

The unit will beep if the door has been opened for more than 30 seconds. The monitor digitally displays the present temperature and current status of the freezer. You can easily change the temperature by adjusting the digital temperature controller.

Stainless steel cabinet construction

The Turbo Air Super Deluxe model boasts a stainless steel interior and exterior (galvanized steel top, bottom and back). It guarantees the utmost in cleanliness and long product life. Unlike other companies' products, the sharp corners and edges have been rounded to reduce the risk of injury. The Super Deluxe can add a touch of style to the most refined setting.

Sturdy, clean stainless steel shelving

Shelves are the most important part of cleanliness as they come in direct contact with food. After a while, PVC coated wire shelves may peel, rust and lead to unsanitary conditions. Only the Turbo Air Super Deluxe series uniquely provides stainless steel shelving.

■ LED interior lighting system

Brighter and longer lasting LED lights provide attractive, enhanced illumination compared to fluorescents. It saves energy by producing less heat, while maximizing the visibility.

Door pressure release device

Pressure relief doors are designed to eliminates vacuum pressure and allows easy, instant door opening.

■ High-density polyurethane insulation

The entire cabinet structure and solid doors are foamed-in-place using high density, CFC free polyurethane insulation.

■ Efficient refrigeration system

Turbo Air's solid door freezers are designed with oversized and balanced (CFC Free R-404A) refrigeration systems. These include efficient evaporators and condensers for faster freezing and greater efficiency.

Automatic evaporator fan motor delays

When the door is opened the evaporator fan will stop, preventing the circulation of hot and moist air from escaping into the refrigerator. This increases energy efficiency and lengthens the life of the compressor.

Bottom mount compressor units

Turbo Air's bottom mount compressor allows easier access for service and extra storage space above. In addition, the lower area provides a cooler and less greasy operating environment which results in reduced compressor running time.





Freezer holds -10°F ~ 0°F for the best in frozen food preservation











ENERGY STAR® Qualified

Model	Swing Door	CU./FT.	#of Shelves	НР	AMPS	Crated Weight (lbs.)	L x D x H* (inches)
TSF-72SD	3	72	9	11/4	12.7	639	817/8 x 303/8 x 781/4

(unit: inch)

Solid Door Freezer

Model: TSF-72SD

ELECTRICAL DATA					
Voltage	115/60/1 [†]				
Plug Type					
Full Load Amperes	12.7				
Compressor HP	11/4				
Feed Wires with Ground	4				
Cord Length (ft.)	9				
Refrigerant	R-404A				
DIMENSIONAL DATA					
# of Doors	3				
# of Racks Accepted	3				
Net Capacity (cu. ft.)	72				
Ext. Length Overall (in.)	817/8 (2080mm)				
Ext. Depth Overall (in.)	303/8 (770mm)				
Ext. Height Overall (in.)*	781/4 (1987mm)				
Int. Length Overall (in.)	777/8 (1979mm)				
Int. Depth Overall (in.)	261/4 (666mm)				
Int. Height Overall (in.)	603/8 (1534mm)				
Gross Weight (lbs.)	639				
# of Shelves	9				
Shelf Size (L x D) (in.)	243/8 x 231/4				

Design and specifications subject to change without notice.

Actual shipping weight may differ due to extra packing materials for product protection.

* Height does not include 5" caster height or 6" optional legs.

† Voltage and plug type might be different per serial number. Contact service dept. to verify. 310-900-1085

3 Year Parts and Labor Warranty Additional 2 Year Warranty on Compressor

- Door locks standard
- Positive seal self-closing doors
- Easy replaceable one piece magnetic door gaskets
- Self-contained system
- Standard 4" dia. swivel casters with locks on the front set
- Solid and sturdy grille design


■ OPTIONAL ACCESSORIES:

- □ 5" diameter swivel casters
- □ 6" stainless steel legs
- Additional stainless steel shelves
- ☐ Additional PE coated wire shelves
- ☐ Half door bun tray racks.

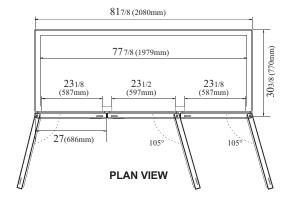
Each holds up to seven 18"L x 26"D sheet pans (sold separately)

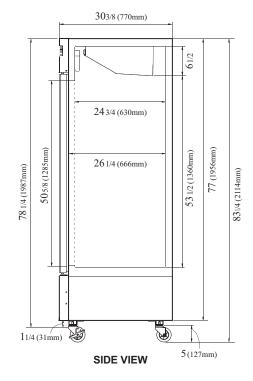
- ☐ Full door bun tray racks.
 - Each holds up to fifteen 18"L x 26"D sheet pans (sold separately)
- ☐ Remote cabinets and condensing units (extra lead times may apply)

PLAN VIEW



FRONT VIEW





Ver.201509











ENERGY STAR® Qualified

■ **Turbo Air**: 800-627-0032 ■ **GK**: 800-500-3519

■ Warranty: 800-381-7770 ■ AC: 888-900-1002







